

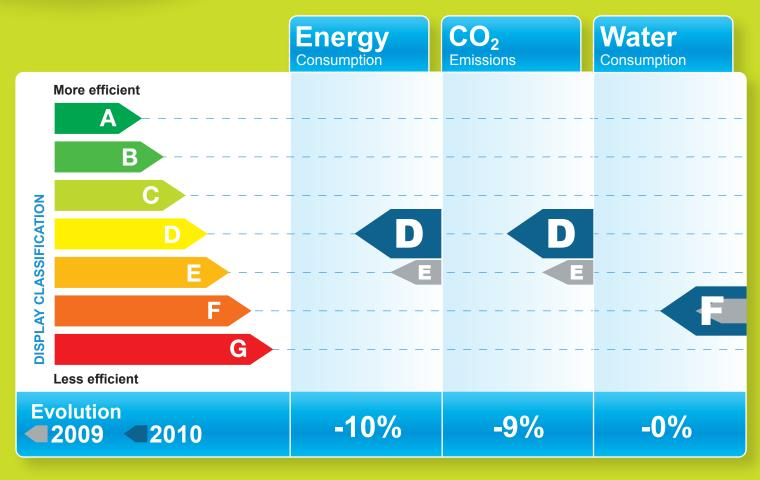
## St Mary & St Giles C of E Junior School


## How does this building compare?

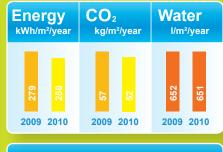
Category:

Operating hours: 2600h

Area: 1559 m<sup>2</sup>







Energy sources		
6		
93% Fossil	<b>6</b> % Nuclear	1 % Renewable
+3%	-25%	-50%



